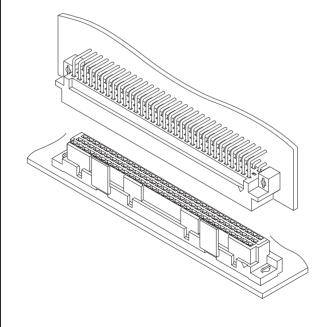


Multicircuit and self-supporting style board-to-board connector



Features ----

• Conforms to DIN standards

• Secure locking mechanism

This mechanism securely holds housings and improves resistance to vibration and shock of PC board. The friction lock connector is also available.

Secure locking on PC board

The DIN connector has hook pins that allows it to be temporarily mounted on the PC board. This prevents connector from lifting or changing position while it is being mounted.

Specifications -

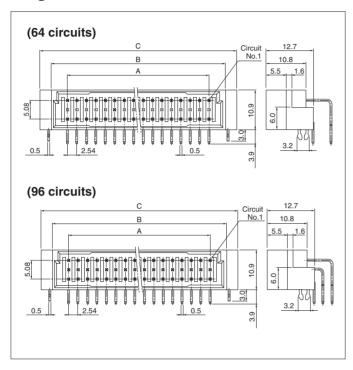
- Current rating: 1.0A AC, DC
- Voltage rating: 50V AC, DC
- Temperature range: -25°C to +85°C
 - (including temperature rise in applying electrical current)
- Contact resistance: Initial value/30m Ω max. After environmental testing/50m Ω max.
- Insulation resistance: 1,000M Ω min.
- Withstanding voltage: 800V AC/minute
- Applicable PC board thickness: 1.6mm
- * Compliant with RoHS.
- * Refer to "General Instruction and Notice when using
- Terminals and Connectors" at the end of this catalog.
- * Contact JST for details.

Standards –

- Recognized E60389
- G: Certified LR20812

DIN CONNECTOR

Plug -

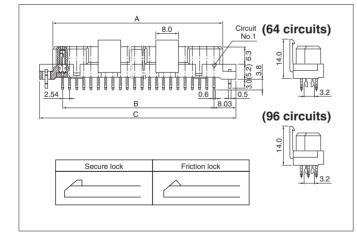


Circuits	Model No.	Dimensions (mm)			Q'ty / box				
		А	В	С	Q ly / DOX				
64	DIN-PS6464B-10	78.74	87.5	93.8	30				
96	DIN-PS9696B-10	78.74	87.5	93.8	30				
Material and Finish									

Contact: Brass, nickel-undercoated, Mating part; gold-plated Solder tail; tin-plated (reflow treatment) Housing: Glass-filled PBT, UL94V-0 Reinforcing pin: Brass, copper-undercoated, tin-plated (reflow treatment)

RoHS compliance This product displays (LF)(SN) on a label.

Receptacle-



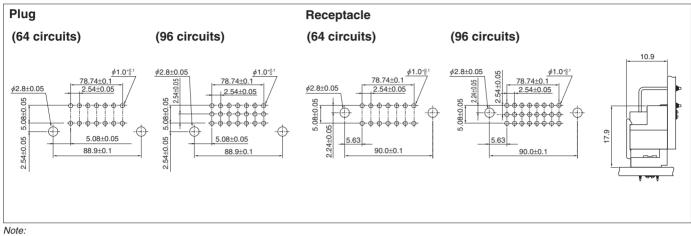
Circuits	Model No.		Dimensions (mm)			Q'ty / box		
	Secure loke type	Friction lock type	А	В	С	Q IY / DOX		
64	DIN-R6464LB-10	DIN-R6464FLB-10	85.0	78.74	94.8	30		
96	DIN-R9696LB-10	DIN-R9696FLB-10	85.0	78.74	94.8	30		
Material and Finish								
Contact: Phosphor bronze, nickel-undercoated, Mating part; gold-plated								

Solder tail; tin-plated (reflow treatment) Housing: Glass-filled PBT, UL94V-0 Holder: Glass-filled PBT, UL94V-0 Reinforcing pin: Brass, copper-undercoated, tin-plated (reflow treatment)

RoHS compliance This product displays (LF)(SN) on a label.

DIN CONNECTOR

PC board layout (viewed from component side) and Assembly layout -



1. Tolerances are non-cumulative: ±0.05mm for all centers.

2. Hole dimensions differ according to the kind of PC board and piercing method.

The dimensions above should serve as a guideline. Contact JST for details.